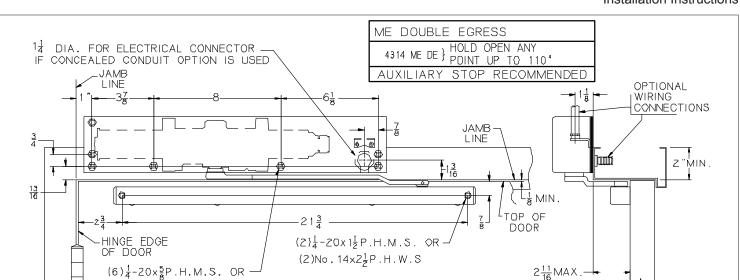


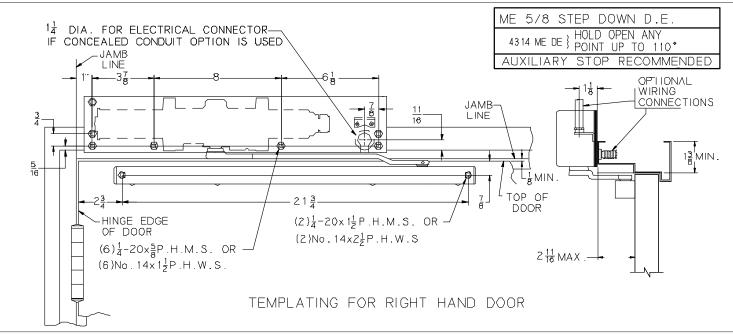
18789

## 4310 DE Series



Installation Instructions





TEMPLATING FOR RIGHT HAND DOOR

## NOTES-

1. RIGHT HAND DOOR AND CLOSER SHOWN, LEFT HAND OPPOSITE

(6)No.14x1<sup>1</sup><sub>2</sub>P.H.W.S.

- 2. VOLTAGE SHOWN ON SENTRONIC LABEL MUST MATCH VOLTAGE SUPPLIED.
- 3. IF DOOR IS HUNG ON PIVOT OR SWING CLEAR HINGES CONSULT FACTORY.
- 4. FOR 7 1/4° OR LESS DOUBLE EGREES FRAMES. REVEAL NOT TO EXCEED 2 11/16°.
- 5. FLOOR OR WALL STOP SHOULD BE USED.
- 6. FOR ADDITIONAL INFORMATION ON RECOMMENDED USE OF THIS UNIT CONSULT NFPA-72E PAMPHLET.
- 7. REINFORCING PER ANSI/SDI-100 RECOMMENDED FOR HOLLOW METAL DOORS AND FRAMES.

INCH	1 8	1/4	1/2	5 8	<u>3</u> 4	<u>13</u> 16	<u>7</u> 8	1	1 1/8
М.М.	3	6	13	16	19	21	22	25	29
INCH	1 3/16	1 1	1 1/2	2	2 1/2	3 <del>7</del> B	8	11 <del>1</del> B	$21\frac{3}{4}$
M.M.	30	32	38	51	64	98	203	283	553

## **ACAUTION**

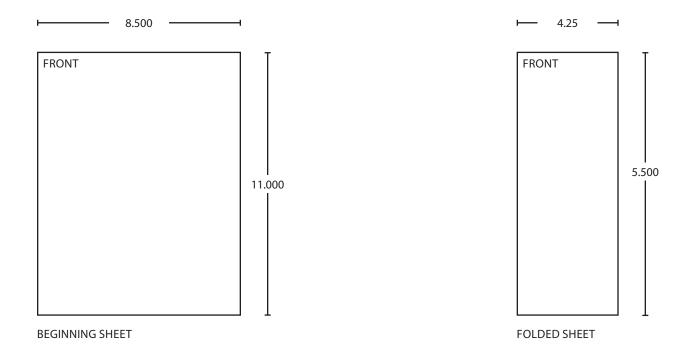
IMPROPER INSTALLATION OR REGULATION MAY RESULT IN PERSONAL INJURY OR PROPERTY DAMAGE. FOLLOW ALL INSTRUCTIONS CAREFULLY, FOR QUESTIONS, CALL LCN AT 877 - 671 - 7011

**Customer Service** 

1-877-671-7011 www.allegion.com/us



© Allegion 2014 Printed in U.S.A. 18789 Rev. 01/14-f



Additional Notes:		
1. None		

	Revision History					Revision Description:					
F	G	Н	J	К	L	F > Revised artwork	work				
043228											
Material						Edited By	Approved By	EC Number	Release Date		
	White Paper					D. Myers	M. Sasso	043228	01-01-14		
1 '	1. printed one side					Title 4319ME Series DE Instruction Sheet					
3. tolerar 4. printed	<ol> <li>printed black</li> <li>tolerance ± .13</li> <li>printed in country may vary</li> <li>drawings not to scale</li> </ol>					Creation Date 05-10-10	Number 18789		Revision F		
5. Grawii						Created By N/A	Activity 3899 Hancock Expwy				
						Software: InDesign CS6	1 (		Allegion 2014		